











UNRIVALED ESG CREDENTIALS

REDEFINING SUSTAINABILITY FOR BATH OFFICES

Royal Mead provides outstanding contemporary office accommodation in the heart of Bath. ESG and Wellness have been integrated to ensure a truly unique user experience. The full height reception provides an enviable first impression leading through to four floors of flexible, open plan office space arranged around a central core.

The quality is undiminished throughout the building with outstanding natural light, a high specification, new end-of-journey facilities and attractive finishes to all areas. The top floor has four roof terraces which provide exceptional views over Bath and the surrounds.




BREEAM EXCELLENT



























HIGH END SPECIFICATION...



















AND EASILY ACCESSIBLE TOO

WITHIN 1 MINUTE'S WALK OF BATH SPA TRAIN STATION...

JUST A 3 MINUTE WALK FROM THE BUS STATION



AN UNRIVALLED CAR PARKING RATIO OF

1:771 SQ FT

Arguably one of the best car parking ratios for an office building in Bath





GET ON YER BIKE AND UTILISE OUR SECURE CYCLE STORE

- 34 secure cycle spaces
- Visitor cycle parking bays
- Tisker eyere parking baye
- 6 electric scooter charging points
- 8 electric bike charging points
- Repair station
- 6 Brompton cycle lockers
- CyclingScore Platinum



11 mins 9 mins



26 mins

57 mins

81 mins

Cardiff

Bristol

Keynsham

BATH

Swindon

Reading

London Paddington



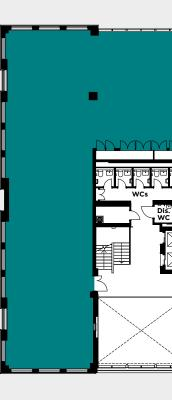


FLOOR PLANS

The floors will provide the following approximate areas:

FLOOR	sq m	sq ft
Third	380.2	4,092
Second	635.1	6,836
First	634.3	6,828
Ground	Let to	SmartBear
Total	1,650	17,756





First / Second Floor











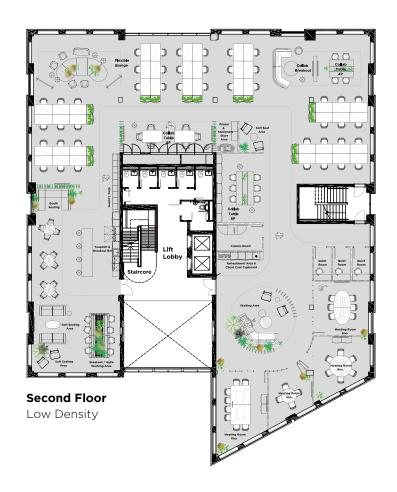
SPACE PLANNING

Second Floor

Low Density

Open plan desks	44
Agile working areas	3
4 person meeting room	
7 person meeting room	2
10 person meeting room	
Collaboration area	

Fully Fitted Kitchen	1
Quiet working	3
Teapoint / Breakout	1
Coats & lockers	1
Comms Room	1

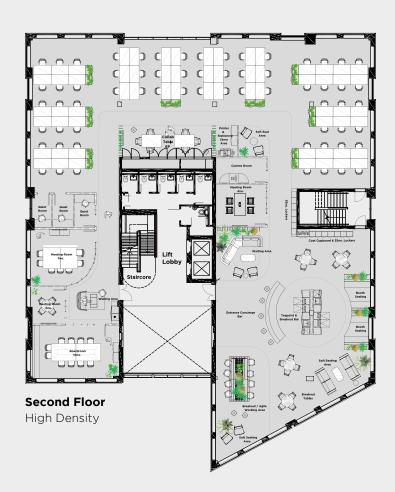


Second Floor

High Density

Open plan desks	64
Agile working areas	24
4 person meeting room	2
7 person meeting room	1
10 person meeting room	1
Collaboration area	Ω

Quiet working	3
Teapoint / Breakout	1
Coats & lockers	1
Comms Room	1





FULLY FITTED OPTION

The accommodation can be offered fully fitted (Cat A+) by the landlord.

The fit out can be tailored to suit an occupiers requirements to provide an occupier with a full turnkey solution, reducing capital expenditure and the lead-in time to occupation.



















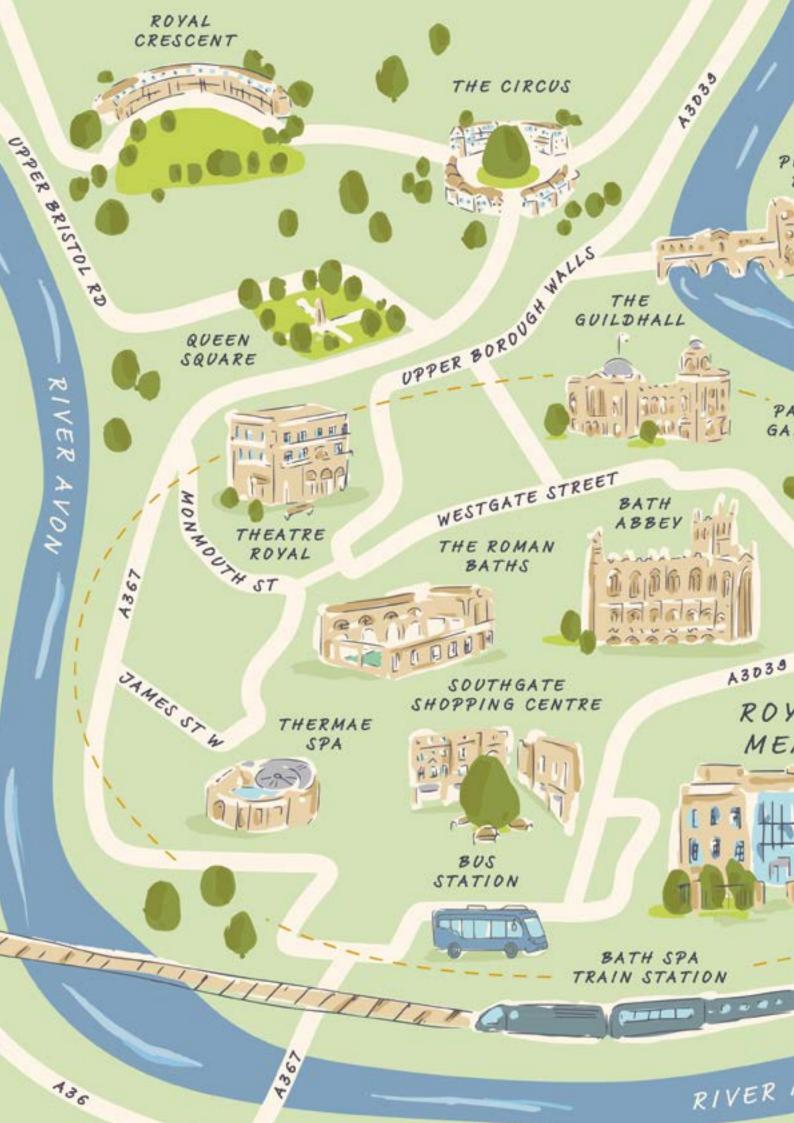














WHY ROYAL MEAD?

Royal Mead is located adjacent to Bath Spa Train Station and benefits from fantastic local amenities within the Southgate Shopping Centre and Restaurant Quarter, located less than a 2 minute walk away.

The central location ensures that occupiers have access to the widest range of amenities from bars, restaurants, cafes, hotels, and public transport.

Bath benefits from fantastic access via road and rail. Access via the A4 and A36 lies within less than half a mile of Royal Mead. Bath Spa train station provides links across the UK and sits on the line that goes directly to London Paddington and Bristol Temple Meads.

Minute walk from
Bath Spa Train Station

Minutes walk from Southgate Shopping Centre & Bath Vaults




Minutes walk from Bus Station





BATH... A CITY WITH A LOT TO SHOUT ABOUT...













BATH IS THE UK'S MOST PROGRESSIVE CITY WITH BRISTOL #2

Trends measured include: gender pay gap, recycling rates, voter turnout, number of vegan and vegetarian restaurants, number of ultra-low emission vehicles, and number of women in local government

UNESCO WORLD HERITAGE STATUS





GREEN SPACES Explore

ROYAL VICTORIA PARK in Bath which includes a putting green, golf course, skateboard park, tennis courts, children's play area and a 9 acre botanical garden







Bath's nightlife and cultural offerings are rich and diverse, with a wide variety of venues for drama, music, dance and performance

& CULTURAL

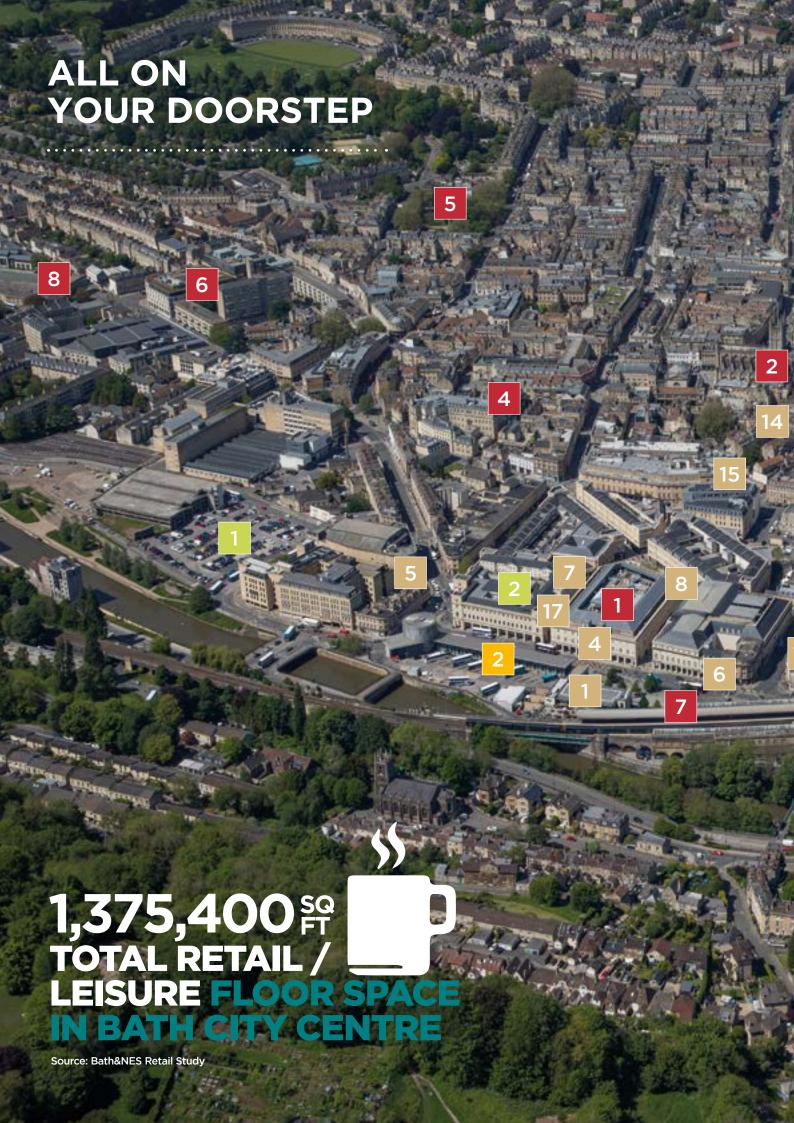



BATH HAS TWO LEADING UNIVERSITIES
AND BATH COLLEGE IS ONE OF THE
TOP 10% FE COLLEGES

in England for employer satisfaction

BATH HALF

is one of the UK'S most popular half marathons





Royal Mead

Communications

- 1 Bath Spa Train Station
- 2 Bus Station

Coffee / Bar / Restaurant

- 1 Graze
- 2 Mus Coffee House
- 3 The Ram
- 4 Mokoko Coffee & Bakery
- 5 Forum Coffee House
- 6 Café au Lait
- 7 Thaikun
- 8 Cosy Club Restaurant
- 9 Earl Bar
- 10 The Elder Restaurant
- 11 Opa Bath
- 12 ArtBar
- 13 The Hideout Bar
- 14 Bath Bun Coffee House
- 15 The Columbia Company Coffee House
- 16 Brasserie Brunel
- 17 Comptoir Libanais Restaurant Bath

Leisure

- 1 Southgate Shopping Centre
- 2 Bath Abbey
- 3 Bath Rugby (REC Ground)
- 4 Thermae Bath Spa
- 5 Queen Square
- 6 Apex City Hotel
- 7 Avon Valley Cyclery
- 8 Green Park Station Markets

Parking

- 1 Avon Street Car Park
- 2 Southgate Shopping Centre Car Park
- 3 Bath Spa Train Station Car Park
- 4 Manvers Street Car Park

royalmead.co.uk

A DEVELOPMENT BY:





MISREPRESENTATION These particulars do not form part of any contract. Neither Lambert Smith Hampton or Knight Frank nor any of its directors, employees or agents is authorised to give or make any warranty or representation on behalf of any party. Whilst information and particulars are given in good faith, intending purchasers or tenants must satisfy themselves independently as to the accuracy of all matters on which they intend to rely. All negotiations are subject to contract. August 2023.

LEASING AGENTS:



Andy Smith

andy.smith@knightfrank.com

- **T** 0117 917 4537 **M** 07443 983 253
- Polly Smart

polly.smart@knightfrank.com

T 0117 917 4550 **M** 07929 673 626

Lambert Smith Hampton

Peter Musgrove

pmusgrove@lsh.co.uk

- **T** 0117 914 2013 **M** 07841 684 906
- **Roxine Foster**

rfoster@lsh.co.uk

T 0117 914 2011 **M** 07834 626 024